





# Revoria Press SC180 / SC170





# Revoria Press SC180 / SC170

The New Revoria Series.

Versatile media handling with the most advanced production printer features in one compact body.

Revoria Press SC180 / SC170 is a production printer that comes in a compact size with full office functions and quality prints various document types in high-resolution with precision. In addition to its attractive finishing features, the printer is also able to handle long paper and heavyweight paper.



Note: Samples in this catalog include those that require separate finishing.

## Versatility & Productivity

# Limitless Productivity and Versatility

## Maximum speed of 80 ppm<sup>\*1</sup> and high productivity on mixed media jobs


Achieve high utilisation rate with the high-performance print engine producing at 80 ppm<sup>\*1</sup>. Print mixed jobs<sup>\*2</sup> of coated and uncoated paper with minimum downtime along with image quality adjustment optimised when changing paper. Long paper of 330 x 1,200 mm can also be printed at 12 ppm with the Air Suction Feeder.

- \*1: For Revoria Press SC180. 70 ppm for Revoria Press SC170. 52 to 220 gsm, A4.
- \*2: When same paper size and speed priority mode is selected.

# "Air suction feeder" with high media handling capabilities

Each sheet is picked up and delivered securely by the shuttle head with air suction, improving paper feeding performance for low quality, textured and coated media.

Note: Optional configuration





# Maximise productivity with Revoria Flow SC11 / Revoria Flow SC12

Print server maximises the productivity of the printer, rapidly processing high capacity jobs at high resolution of  $1,200 \times 1,200$  dpi, 10 bit while also effortlessly handling variable printing and other high capacity jobs.

#### "Intermediate Data Format" Suppresses Capacity and Processes Jobs at High Speed

Text and images are automatically determined and managed in object units, with high image quality taking priority and processed at high speed while suppressing the capacity.

#### High-speed processing is achieved by the "RIP Accelerator Board" hardware. The printer efficiently performs beyond the server's physical specifications, allowing fast output with high-speed tuning. Note: Standard configuration.

#### "High-Speed Serial Transfer Technology" from Print Server to Printer

The print server processes and transmits data to the printer at 4.25 Gbps/channel\* broadband with automated error detection and correction, assuring high reliability. \*: 2 channels used in 1 colour.



# Supports Long Paper of Maximum 1,200 mm

From  $98 \times 148$  mm to  $330 \times 488$  mm, the printer supports a wide range of paper sizes. Equipped for all configurations, the Multi Sheet Inserter for Banner Print can also print on long paper ( $330 \times 660$  mm) with the options of one-sided printing on long paper ( $330 \times 1,200$  mm) and duplex automatic printing on long paper ( $330 \times 864$  mm) that open up new applications and business opportunities.

#### Supported sizes



# Handles Various Media Weight from 52 gsm to 400 gsm

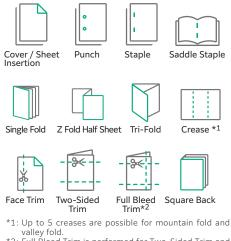
Everything from thin folded flyers to thick business cards can be printed. Additionally, not only can it handle heavyweight long papers up to 350 gsm\* but the efficiency in media handling and versatile printing are able to meet a wide range of customer requirements.

\*: For one-sided printing of long paper of up to 330 x 660 mm from the optional Air Suction Feeder C1-DSXL or Chained Air Suction Feeder C1-DSXL-L. The supported paper weight differs depending on the feeder and paper length. For details, please check "Functions & Specifications".

# Wide Variety of Finishing Options

Easily complete jobs from print to finish with automated features of the Revoria Press SC180 / SC170 and its wide variety of finishing options, including A3 Cover Sheet Insertion, Punch, Staple, Saddle Staple, Single Fold, Z Fold Half Sheet/ Tri-Fold, Crease, Face Trim, Full Bleed Trim, and Square Back.

#### **Finishing Applications**



\*2: Full Bleed Trim is performed for Two-Sided Trim and Face Trim.

Note: Optional configuration.

## Quality & Reliability

# High Image Quality, Automatic Processing Technology, Reliable System Maximising Uptime

# 2,400 dpi High Quality Resolution

The VCSEL-ROS provides 2,400 dpi print resolution while the energy-efficient EA-Eco toner\* achieves synergistic effect with toner volume control based on coated/ uncoated paper to deliver high-quality images comparable to offset printing.

\*: Emulsion Aggregation-Eco Toner.

## SIQA\* Saves Time with Streamlined Adjustment

SIQA will calibrate the adjustment values automatically suitable for image-to-media alignment, density uniformity adjustment and image transfer adjustment. This saves operators time and improves utilisation rate by eliminating the need to manually print and measure every job.

\*: Simple Image Quality Adjustment.

# Stable Colour Reproduction with 3D Calibration

Revoria Press SC180 / SC170 provides accurate colour calibration with scanned colorimetric charts and a spectrophotometer\*. It also supports stable colour reproduction, has a high-resolution 3D calibration feature and includes feedback to support both single and mixed colours.

\*: Optional i1<sup>®</sup>Pro 3 from X-Rite, Inc.

# **Detailed to pixel**

#### Edge enhancement:

Screen processing on contours reproduces crisp texts and lines by suppressing jaggy, which typically occurs on mid-tone lines and texts.

#### Adjust Invert Text/Line Weight:

Several levels of toner amount are available for selection to apply to the contour, so a desirable balance can be set for better readability of texts. In these processes, the press mitigates crushing of white texts and fattening of black texts when the texts are small.





Adjust Invert Text / Line Weight OFF

#### Adjust Invert Text / Line Weight ON

## From Monitor, On Print

Disregard the need to check colour with each print. The Colour Profile Maker for Display lets you check\* the colour of the printed material on your monitor with precision.

\*: Some colour gamuts cannot be reproduced.



## Match colours with a scan

Easily replicate colours on documents by scanning an existing printed material, even without knowing printing conditions, allowing colour matching and reprints of a past printed material or one printed by other models.

## 1,200 x 1,200 dpi x 10-bit RIP Rendering

RIP resolution of  $1,200 \times 1,200$  dpi and lossless compression reproduces vibrant colours and retains quality while the 10 bit processing delivers smooth gradation.

# Supported Technologies

#### **1** Automatic Document Feeder

Single Pass DADF achieves speedy copy and scan. Exerts productivity of 80 ppm\* for copy, 135 ppm (1 sided) for scan, and 270 ppm for 1 pass 2 sided scanning.

\*: For Revoria Press SC180. 70 ppm for Revoria Press SC170.

#### VCSEL-ROS / EA-Eco toner\*

The VCSEL-ROS provides 2,400 dpi print resolution while the energyefficient EA-Eco toner\* achieves synergistic effect with toner volume control based on coated/uncoated paper to deliver high-quality images comparable to offset printing.

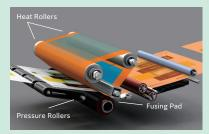
\*: Emulsion Aggregation-Eco Toner.

#### <sup>8</sup> Air Suction Mechanism / Multifeed Detection Device

The Air Suction Feeder\* is installed with our proprietary air suction mechanism to stabilise various paper for high speed feed. The Multifeed Detection Device detects multiple feeding and ensures documents are printed accurately. \*: Optional.

#### **4** Compact Belt Roll Fuser

The compact belt roll fuser provides the uniform heat and pressure needed to fuse images onto a wide variety of paper stocks including heavyweight.




#### **6** Built-in Twin Decurler

This machine corrects paper curl, which can negatively affect stable transfer. The amount of correction can be adjusted to match the size and orientation of any type of paper curl.

#### **6** Real Time Curl Correction

Adjust the amount of curl in printouts by installing the optional Interface Decurler Module D1.



# Superior functions support a wide variety of office operations

The Revoria Press SC180 / SC170 offer the quality and reliability of production printers, along with the convenience of print, copy, and scan features found on multifunction printers. This makes them an excellent choice for daily business use, as many of the same functions found on multifunction printers are also available on these machines. Plus, operating of these machines is simple and straightforward, regardless of the task at hand.


#### Print

## **Supports Various Print Output**

You can print office documents directly from your Windows PC without accessing the print server. After a job has been sent to the printer, you can choose private print\*<sup>1</sup> with authentication, or select the Server- less on-demand printing\*<sup>1\*2</sup> feature to print it from any machine on the network on-demand.

- \*1: Operation in Authentication Mode is required.
- 2: Optional. Server-less on-demand printing is possible for print jobs only without accessing the print server. Multi-model Print Driver 2 must be used.

#### Server-less on-demand printing



Copy

# Wide Variety of Copy Functions

• Mixed Size Copy	• Add Cover	• Booklet
<ul> <li>Multiple-Up</li> </ul>	<ul> <li>Poster</li> </ul>	• Repeat Image

You can copy a specific number of the original image repeatedly on one sheet of paper.

## Management / Security

# Links Up with Remote Authentication Server

The authentication function prevents unauthorized access while also calculating how much each user has used it from the Job History. This information is available on the Revoria Press SC180 / SC170 IC card reader\*, enabling efficient management of authentication settings without needing to configure or each printer.

\*: Optional configuration.

#### Scan

## Supports Various File Formats and Processing

You can convert and save scanned data into TIFF, JPEG, DocuWorks document, PDF and attach in emails. There are also options to make text searchable with OCR\*, compress data, password protect it, and save it to a USB drive.

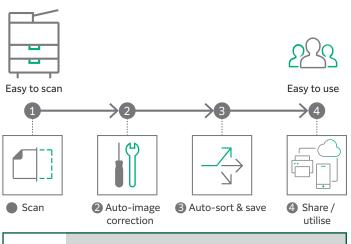
\*: Optional configuration

# Effortless document management through digitization

With Scan Delivery\*, you can easily process and store scanned images using preset buttons for each workflow or document type.

- · Automate to set file format, name, OCR, etc
- Automatically stores scanned and processed documents in the appropriate destination
- Specify particular text in a document as the folder or file name
- O and other frequently mis-recognised characters can be read correctly

\*: Optional configuration.





QR codes and bar codes application

If a QR code or barcode is available on the document's header or content body, Scan Delivery will process it accordingly.

# Reliable Support System Remote Services\*

FUJIFILM Business Innovation Remote Services increase machine reliability, uptime, and productivity — making it easier for us to help you keep your business running smoothly. With remote services, we connect our support systems and tools with skilled teams all over the world, so we can provide responsive assistance when you need it most. This enables us to offer proactive solutions through robust underlying knowledge and comprehensive product understanding.

**Customer Site** 

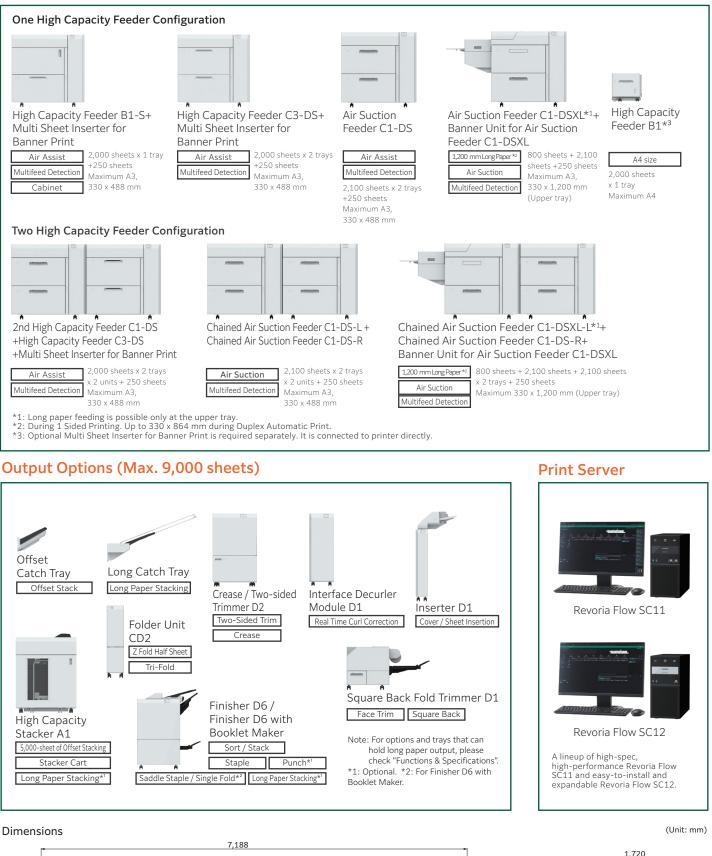
- Reduce downtime by transmitting machine data
- to detect and prevent problems.
- Keep your printing supplies stocked and automatically delivered, improving utilisation efficiency.
- Automatically report billing meters to save time and improve accuracy.

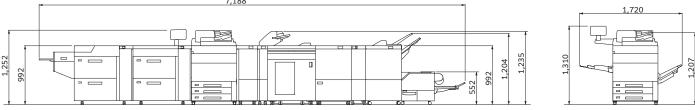


\*: Availability depends on location.

# Various Options Available According to Needs

# Feeding Options (Max. 10,300 sheets)





Note: The dimension diagram includes the width of connectors and protrusions between the printer unit and various options.

## Revoria Press SC180 / SC170 Function & Specifications **Basic Specifications / Print Function**

ltem		Description	
		Revoria Press SC180	Revoria Press SC170
Туре		Console	
Colour Capabi	lity	Full Colour	
Printing Resol	ution	2,400 x 2,400 dpi	
Continuous	A4	80 ppm	70 ppm
Print Speed <sup>*1</sup>	A3	44 ppm	40 ppm
Paper Size*2*3	Tray 1, 2, 3	Standard size: Max A3, 11 x Custom size: 140 x 182 mr	
Paper Size	Bypass Tray (Tray 5)	Standard size: Max A3, 11 x Custom size: 98 x 148 mm	
	Tray 1, 2, 3	64 to 256 gsm	
Paper Weight	Bypass Tray (Tray 5)	52 to 300 gsm*5	
	Standard	550 sheets x 3-tray	
Paper Tray Capacity <sup>*6</sup>	Optional	<sup>2</sup> 2,000 sheets '1-tray + 25C [High Capacity Feeder B1-S 2,000 sheets x 1-tray + 25C [High Capacity Feeder C3-D 2,000 sheets x 2-tray + 25C [2nd High Capacity Feeder C1- 10 sheets r C - tray + 25C [2nd High Capacity Feeder C1-D5 2,100 sheets x 2-tray x 2-conn [Air Suction Feeder C1-D5X <sup>14*</sup> + 300 sheets x 2-tray x 2-conn [Chained Air Suction Feeder C1- 1,210 sheets x 2-tray x 2-conn [Chained Air Suction Feeder C1- + Banner Unit for Air Suction Fe	Multi Sheet Inserter for Banner Print] ) sheets + Multi Sheet Inserter for Banner Print] ) sheets S + Multi Sheet Inserter for Banner Print ) sheets DS + High Capacity Feeder C3-DS+ Multi Sheet ection + 250 sheets Panner Unit for Air Suction Feeder C1-DSXL] 20 sheets DS + + Chained Air Suction Feeder C1-DSLL 250 sheets DS* R + Chained Air Suction Feeder C1-DSXL <sup>97</sup> - R + Chained Air Suction Feeder C1-DSXL <sup>97</sup> -
Max		C1-DS-L)	Chained Air Suction Feeder C1-DS-R +
Output Tray C		500 sheets (A3)	
Power Supply		AC200-240 V +/- 10 %, 20	A, 50/60 Hz common
Maximum Pow tion	er Consump-	4.8 kW	
Dimensions*10		W 1,159 x D 831 x H 1,310 mm	
Weight*10		302 kg	

 Weight\*<sup>10</sup>
 302 kg

 \*1: When continuously printing a single document. 52 to 220 gsm, uncoated paper. Print speed may be reduced depending on conditions of output data, on whether auto image quality adjustment is performed, on whether the job includes a mixture of paper sizes and types, and other reasons. \*2: Image loss width: Lead edge 4.0 mm, Trail edge 2.0 mm, Front 2.0 mm, Rear 2.0 mm. \*3: Multi-model Print Driver 2 and the model-specified print driver, allowing you to print directly without using a print server, are also available. When using Multi-model Print Driver 2, paper size form 148 x 210 mm to 297 x 432 mm can be handled. \*4: When the optional Multi Sheet Inserter for Banner Print is directly connected to the main unit (including when High Capacity Feeder B1 is connected). For other configurations, the length is up to 660 mm. For all configurations, Duplex Automatic Print can support up to 330 x 660 mm. \*5: Banner Printing 52 to 220 gsm. \*6: 90 gsm paper. \*7: Multi Sheet Inserter for Banner Print is included. \*8: 100 sheets for paper longer than 864 mm (90 gsm). \*9: Offset Catch Tray. \*10: Includes main unit and Large Size UI panel. Excludes output tray and external print server. With Multi Sheet Inserter for Banner Print closed.

#### Scan Function

la e e e	Description
Item	Description
Туре	Colour Scanner
Scan Resolution	600 x 600 dpi, 400 x 400 dpi, 300 x 300 dpi, 200 x 200 dpi
Scan Speed	Same as the Scan Speed for the Duplex Automatic Document Feeder
Scanning Method	Store to folder (TWAIN Interface support), Scan to PC, Scan to e-mail

#### **Copy Function**

ltem	Description	
Item	Revoria Press SC180	Revoria Press SC170
Scan Resolution	600 x 600 dpi	
Printing Resolution	2,400 x 2,400 dpi (Text-Photo / F	hoto), 600 x 600 dpi (Text / Map)
Paper Size*	Standard size: Max A3, Min A6 Custom size: 98 x 148 mm to 330 x 488 mm	
First Copy Output Time	B/W: 5.2 sec. (A4 / Monochrome priority mode) Colour: 9.0 sec. (A4 / Colour priority mode)	B/W: 5.3 sec. (A4 / Monochrome priority mode) Colour: 9.1 sec. (A4 / Colour priority mode)

\*: Image loss width: Lead edge 4.0 mm, Trail edge 2.0 mm, Front 2.0 mm, Rear 2.0 mm.

#### **Duplex Automatic Document Feeder**

ltem	Description	
Item	Revoria Press SC180	Revoria Press SC170
Original Size / Paper Weight	Max: A3, 11 x 17", Min: A6 <sup>*1</sup> 38 to 200 gsm (In Duplex: 50 to 200 gsm)	
Capacity*2	250 sheets	
Copy (A4 Simplex)	B/W: 80 ppm Colour: 80 ppm	
Scan Speed <sup>*3</sup> Scan	B/W: 135 ppm, Colour: 135 ppm (1 pass, 2 sided scanning: B/W: 2 [Standard Document (A4), 200 d	i 270 ppm, Colour: 270 ppm) pi, to Folder.]

\*1: The minimum custom size is 84.0 x 139.7 mm. \*2: 80 gsm paper. \*3: The scanning speed varies depending on the documents.

#### Offset Catch Tray / Long Catch Tray (Optional)

ltem	Description	
Item	Offset Catch Tray	Long Catch Tray
Paper Size	Standard size: Max A3, 11 x 17", Min A6 Custom size: 98 x 148 mm to 330 x 660 mm*1	Standard size: Max A3, 11 x 17", Min A6 Custom size: 98 x 148 mm to 330 x 1,200 mm* <sup>2</sup>
Paper Weight	52 to 400 gsm	
Paper Capacity*3	500 sheets	300 sheets (Paper length up to 488 mm) 100 sheets (Paper length above 488 to 864 mm) 10 sheets (Paper length above 864 to 1,200 mm)
Dimensions	W 406 x D 393 x H 184 mm	W 512 x D 396 x H 308 mm*4
Weight	6 kg	4 kg*5

\*1: Paper capacity is guaranteed up to 488 mm. \*2: When Long Paper Extension Kit is not installed, the capacity is guaranteed up to 660 mm. \*3: 90 gsm paper. \*4: When Long Paper Extension Kit is installed, W 941 x D 396 x H 495 mm. \*5: When Long Paper Extension Kit is installed, 5 kg.

## Print Server [Revoria Flow SC11 / SC12]

ltem	Description	
item	Revoria Flow SC11	Revoria Flow SC12*1*2
Туре	External	
CPU	Intel® Xeon® E-2226GE Processor (3.40 GHz	<li>) Intel<sup>®</sup> Core<sup>™</sup> i3-9100E Processor (up to: 3.70 GHz)</li>
Storage device	Hard disk: 4 TB (System), SSD:2 TB, DVD Multi drive	Hard disk: 1 TB (System), SSD(op- tional):2 TB, DVD Multi drive
Memory capacity	32 GB (Max: 32 GB)	16 GB (Max: 32 GB)
Server Operation System	Windows 10 IoT Enterprise LTSC	2021(64 bit)
Page Description Language	Adobe <sup>®</sup> PostScript <sup>®</sup> 3 <sup>™</sup> , PDF/ VT-1, PDF/VT-2, PPML, VIPP* <sup>3</sup>	Adobe <sup>®</sup> PostScript <sup>®</sup> 3 <sup>™</sup> , PDF/ VT-1, PDF/VT-2, PPML
Print Data Format	PS, PDF1.7, PDF/X-1a, PDF/X-3, PDF/X-4, PDF/X-5, EPS, TIFF, JPEG	
Supported Operating System <sup>*4</sup>	Windows 11 (64 bit), Windows 10 (32 bit/ 64 bit), Windows Server 2022 (64 bit), Windows Server 2019 (64 bit), Windows Server 2016 (64 bit), Windows Server 2012 R2 (64 bit), Windows Server 2012 (64 bit) macOS 13/ 12/11/10.15/10.14/10.13	
Interface	Ethernet 1000BASE-T / 100BASE-TX / 10BASE-T x 2 USB3.1 Gen1 x 2 (front side), USB3.1Gen 2 x 4 (back side)	
Network Protocol	TCP/IP (lpd / FTP / SMB / HTTP / IPP*5)	TCP/IP (lpd / FTP / SMB / HTTP)
Power Supply	AC100-240 V +/- 10 %, 3.6 A (100	V) / 1.5 A (240 V), 50/60 Hz common
Maximum Power Consumption	0.4 kW	
Dimensions*6	W 170 x D 403 x H 358 mm	
Weight <sup>*6</sup>	8.9 kg	

Note: The Print Servers are available for Revoria Press SC180 and Revoria Press SC170, \*1: Optional memory is required for duplex printing longer than 660 mm paper. \*2: Optional memory is required for printing longer than 660 mm at 1,200 x 1,200 dpi. \*3: Used with optional software Xerox FreeFlow VI Compose. \*4: Please refer to our official website for the latest supported OS. \*5: Used to work with Xerox FreeFlow Digital Workflow Collection. \*6: Print Server only. Excludes Monitor, mouse and keyboard.

#### High Capacity Feeder B1 (Optional)

Item	Description
Paper Size	Max A4, Letter, Min JIS B5
Paper Weight	64 to 220 gsm
Feeding Capacity / Number of Tray*	2,000 sheets x 1-tray
Dimensions	W 389 x D 610 x H 377 mm
Weight	29 kg

Note: Optional Multi Sheet Inserter for Banner Print is required. It is connected to printer directly. \*: 90 gsm paper.

#### High Capacity Feeder B1-S (Optional)

		Description
	High Capacity Feeder	Standard size: Max A3, 11 x 17", Min A6 Custom size: 100 x 148 mm to 330 x 488 mm
Paper Size"	Bypass Tray (Optional)	Standard size: Max A3, 11 x 17", Min A6 Custom size: 100 x 148 mm to 330 x 660 mm
	High Capacity Feeder	52 to 300 gsm
Paper Weight -	Bypass Tray (Optional)	52 to 350 gsm* <sup>2</sup>
	High Capacity Feeder	2,000 sheets x 1-tray
Number of Tray* <sup>3</sup>	Bypass Tray (Optional)	250 sheets
Power Supply		AC100-120 V +/- 10 %, 2.5 A, AC220-240 V +/- 10 %, 1.5 A, 50/60 Hz common
Maximum Powe	er Consumption	360 W
Dimensions		W 988 x D 762 x H 992 mm
Weight*4		190 kg

Yote Spectral Weld Steel inserter for Balmer Prints required. 1. When Secting that scaling galaxies and the scaling galaxies and the

#### High Capacity Feeder C3-DS (Optional)

ltem		Description
D 01 41	High Capacity Feeder	Standard size: Max A3, 11 x 17", Min A6 Custom size: 98 x 148 mm to 330 x 488 mm
Paper Size*1	Bypass Tray (Optional)	Standard size: Max A3, 11 x 17", Min A6 Custom size: 100 x 148 mm to 330 x 660 mm
High Capacity Feeder		52 to 350 gsm
Paper Weight	Bypass Tray (Optional)	52 to 350 gsm* <sup>2</sup>
Feeding Capacity /	High Capacity Feeder	2,000 sheets x 2-tray
Number of Tray* <sup>3</sup>	Bypass Tray (Optional)	250 sheets
Power Supply		AC100-120 V +/- 10 %, 6 A, AC220-240 V +/- 10 %, 4 A, 50/60 Hz common
Maximum Pow	er Consumption	880 W
Dimensions		W 988 x D 762 x H 992 mm
Weight* <sup>4</sup>		236 kg
Note: Optional M	ulti Sheet Inserte	r for Banner Print is required. Note: When High Capacity Feeder C3-DS is connect-

Note: Uptional Multi Sheet Inserter for Banner Phrit is required. Note: When High Capacity Feeder C3-DS is connect-ed to 2nd High Capacity Feeder C1-DS, the optional Multi Sheet Inserter for Banner Phrit attached to the left module. \*1: When setting main scanning 98 to 182 mm paper, Post Card Kit 2 is required. \*2: 82 to 220 gsm for paper longer than 488 mm. \*3: 90 gsm paper. \*4: Including Multi Sheet Inserter for Banner Print and Large Size UI panel.

#### Air Suction Feeder C1-DS / C1-DSXL (Optional)

ltom		Air Suction Feeder	
Item		C1-DS	C1-DSXL
Paper Size*1	High Capacity Feeder	Standard size: Max A3, 11 x 17", Min A6 Custom size:98 x 148 mm to 330 x 488 mm	Standard size: Max A3, 11 x 17", Min A6 Custom size: 210 x 210 mm to 330 x 1,200 mm* <sup>2</sup> (Upper tray) 98 x 148 mm to 330 x 488 mm (Lower tray)
Bypass Tray		Standard size: Max A3, 11 x 17", Min A6 Custom size: 98 x 146 mm to 330 x 660 mm	
Paper Weight	High Capacity Feeder	52 to 400 gsm	52 to 400 gsm* <sup>3</sup>
. 0	Bypass Tray	52 to 350 gsm*4	
Feeding Capacity /	High Capacity Feeder	2,100 sheets x 2-tray	800 sheets* <sup>6</sup> + 2,100 sheets
Number of Tray* <sup>5</sup>	Bypass Tray	250 sheets	
Power Supply AC100-120 V +		AC100-120 V +/- 10 %, 6 A, AC220-2	40 V +/- 10 %, 4 A, 50/60 Hz common
Maximum Pow	er Consumption	880 W	
Dimensions		W 988 x D 762 x H 992 mm	W 1,580 x D 762 x H 992 mm
Weight*7		198 kg	217 kg

Note: Multi Sheet inserter for Banner Print is included. Note: Air Suction Feeder C1–USXL can teed long paper only from the Upper tray. \*1: When setting main scanning 98 to 182 mm paper, Post Card Kif for Air Suction Feeder is required. \*2: Duplex Automatic Print supports paper size up to 330 x 864 mm. \*3: For long paper from 330 x 488 mm to 330 x 660 mm: 52 to 350 gsm; for paper up to 330 x 864 mm: 52 to 300 gsm; for paper up to 330 x 1,200 mm: 52 to 256 gsm. Duplex Automatic Print supports paper wight up to 220 gsm. \*4: 52 to 220 gsm for paper longer than 488 mm. \*5: 90 gsm paper. \*6: 100 sheets for paper longer than 864 mm (90 gsm). \*7: Including Multi Sheet Inserter for Banner Print and Large Size UI panel.

# Revoria Press SC180 / SC170 Function & Specifications

#### Finisher D6 / Finisher D6 with Booklet Maker (Optional)

ltem		Description	
item		Finisher D6	Finisher D6 with Booklet Maker
	Output Tray	Sort / Stack	
Туре	Finishing Tray	Sort (Offset available) / Stack (Offse	et available)
	Booklet Tray	-	Sort / Stack
Danas Cias	Output Tray	Standard size: Max A3, 11×17", Min Custom size: 98 x 148 mm to 330 >	A6 (1,200 mm*1
Paper Size	Finishing Tray	Standard size: Max A3, 11×17", Min Custom size: 148 x 148 mm to 330	
De e e a Maielet	Output Tray	52 to 400 gsm	
Paper Weight	Finishing Tray	52 to 350 gsm	
	Output Tray*1	500 sheets (A4)	
Paper Capacity*²	Finishing Tray	[Without Stapling] A4: 3,000 sheets JIS B4 or larger: 1,500 sheets Mixed Size Stacking <sup>-3</sup> : 350 sheets [With Stapling] A4: 200 sets or 3,000 sheets JIS B4 or larger: 100 sets or 1,500 sheets	[Without Stapling] A4: 2,000 sheets JIS 44 or larger: 1,500 sheets Mixed Size Stacking <sup>13</sup> : 350 sheets [With Stapling] A4: 200 sets or 2,000 sheets JIS B4 or larger: 100 sets or 1,500 sheets
	Booklet Tray	-	20 sets <sup>*4</sup>
Capacity		100 sheets (90 gsm or less)*5	
Staple	Paper Size*6	Standard size: Max A3, 11 x 17", Min A5 Custom size: 182 x 148 mm to 297 x 432 mm	
	Paper Weight	52 to 350 gsm	
	Position	Single stapling, Dual stapling, 4 stap	bling
	Number of Holes	2-hole / 4-hole punch or 2-hole / 3-	-hole punch (US Specifications)
Punch*7	Paper Size*8	Standard size: Max A3, 11 x 17", Min JIS B5 (2-hole punch, 3-hole punch), A4 (4-hole punch) Custom size: 203 x 182 mm to 297 x 431 mm	
	Paper Weight	52 to 220 gsm	
Booklet Finishing	Capacity*9	_	Saddle Staple: 30 sheets (90 gsm or less) Single Fold: 5 sheets (220 gsm or less)
	Paper Size	_	Standard size: Max A3, Min JIS B5 Custom size: 182 x 257 mm to 330 x 488 mm
	Paper Weight	-	60 to 350 gsm
Power Supply		AC100-240 V +/- 10 %, 3 A (100 V) / 3	1.5 A (240 V), 50/60 Hz common
	er Consumption		
Dimensions		W 855 x D 725 x H 1,204 mm When Folder Unit CD2 is installed: W 1,092 x D 725 x H 1,204 mm	W 892 x D 725 x H 1,204 mm When Folder Unit CD2 is installed: W 1,129 x D 725 x H 1,204 mm
Weight		87 kg When Folder Unit CD2 is installed: 142 kg	107 kg When Folder Unit CD2 is installed: 162 kg

Note: Interface Decurler Module D1 is required. \*1: For paper longer than 330 x 488 mm, the capacity is not guaranteed. When the optional Banner Print Extension Kit is installed, 150 sheets of long paper up to 330 x 660 mm; 100 sheets of long paper up to 330 x 864 mm; 10 sheets of long paper up to 330 x 1,200 mm can be stacked. \*2: 82 gsm paper. \*3: When larger size sheets are stacked on top of smaller size sheets. \*4: When 16 sheets/set. \*5: 65 sheets for sizes exceeding A4. \*6: Available staple positions vary depending on the paper size. \*7: Optional. \*8: Available number of punch holes varies depending on the paper size. \*9: The maximum number of sheets varies depending on the paper weight. Booklet may not be tightly closed depending on the size or type of the paper.

#### Folder Unit CD2 (Optional)

Folder Unit CD2 (Optional)			Inserter D1 (Optional)	
Item		Description	Item	Description
Z Fold Half	Paper Size	A3, 11 x 17", JIS B4		Standard size: Max A3, 11 x 17",
Sheet	Paper Weight	60 to 90 gsm	Paper Size	Min A5 Custom size: 182 x 148 mm to 330 x 488 mm
	Paper Size	A4, Letter		
Tri-fold	Paper Weight	60 to 90 gsm	Paper Weight	52 to 350 gsm
	Paper Capacity*	30 sheets		0
Power Supply		AC100-240 V +/- 10 %, 1 A (100 V) / 0.5 A (240 V), 50/60 Hz common	Paper Capacity <sup>*1</sup>	250 sheets
			Power Supply	Supplied from Interface Decurler Module D1
Maximum Power Consumption		120 W	Dimensions	W 700 <sup>*2</sup> x D 725 x H 1,235 mm
Dimensions		W 232 x D 725 x H 992 mm	Weight	45 kg
Weight		55 kg	Note: Finisher D6. Finisher D6 with Booklet Maker	
Noto: Einichor	Noto: Finisher D6, or Finisher D6 with Booklat		or High Canacity Stacker A1 is required *1: 82 gsm	

Note: Finisher D6, or Finisher D6 with Booklet Maker is required. Note: Power supply separate from the Main Unit is required. \*: 82 gsm paper. or High Capacity Stacker A1 is required. \*1: 82 gs paper. \*2: The width of the paper transfer part only when connected to the device is 165 mm.

#### Interface Decurler Module D1 (Optional)

Item	Description	
Power Supply	AC100-240 V +/- 10 %, 2.5 A (100 V) / 1 A (240 V), 50/60 Hz common	
Maximum Power Consumpt	ion 250 W	
Dimensions	W 340 x D 725 x H 992 mm	
Weight	40 kg	
Note: Interface Decurler Module D1 is necessary for connecting Finisher D6, Finisher D6 with Booklet Maker or High Capacity Stacker A1 to the printer.		
Square Back Fold Trimmer D1 (Optional)		
Item	Description	
Paper Size	Same as the paper size of the Finisher D6 Booklet Finishing.	
Paper Weight	Same as the paper weight of the Einisher D6 Booklet Einishing	

Item		Description
Paper Size		Same as the paper size of the Finisher D6 Booklet Finishing.
Paper Weight		Same as the paper weight of the Finisher D6 Booklet Finishing.
Booklet Tray Capacity*1		20 sets (15 sheets bind and below), 15 sets (16 sheets bind and above)
Face Trim	Capacity*2	Saddle Staple: 30 sheets, Single Fold: 5 sheets
	Trim dimensions	2 to 20 mm
Square Back Capacity*2*3		30 sheets
Power Supply		AC100-240 V +/- 10 %, 1.0 A (100 V) / 0.6 A (240 V), 50/60 Hz common
Maximum Power Consumption		144 W
Dimensions		W 1,066 x D 725 x H 552 mm
Weight		100 kg
Note: Finisher	D6 with Bookle	t Maker is required *1: Daper may not be accepted depending on paper

Note: Finisher D6 with Booklet Maker is required. \*1: Paper may not be accepted depending on paper type and other usage conditions. \*2: The capacity can decrease depending on type and weight of paper being used and other conditions. \*3: Square back finishing is not supported for single-folding and saddle stapling of less than 5 sheets.

#### Crease / Two-sided Trimmer D2 (Optional)

Item		Description	
Two-sided Trim	Paper Size	Standard size: Max A3, 11 x 17", Min A4, Letter Custom size: 194 x 210 mm to 330 x 488 mm	
	Paper Weight	52 to 350 gsm	
	Trim dimensions	One side: 6 to 25 mm	
Crease	Paper Size	Standard size: Max A3, 11 x 17", Min JIS B5 Custom size: 182 x 210 mm to 330 x 488 mm	
	Paper Weight*1	52 to 350 gsm	
	Number of lines*2	1 to 5	
Power Supply		AC100-240 V +/- 10 %, 4 A (100 V) / 2 A (240 V), 50/60 Hz common	
Maximum Power Consumption		480 W	
Dimensions		W 605 x D 725 x H 992 mm	
Weight		128 kg	

Note: Finisher D6, or Finisher D6 with Booklet Maker is required. \*1: When using the booklet finishing. 157 gsm or more is supported for single sheet. \*2: The continuous print speed will decrease significantly as the number of lines increases.

#### High Capacity Stacker A1 (Optional)

ltem		Description
Paper Capacity*1	Output Tray <sup>*2</sup>	500 sheets*3
	High Capacity Stacker – Stacker Cart	5,000 sheets
Paper Size	Output Tray	Standard size: Max A3, 11 x 17", Min A6 Custom size: 98 x 148 mm to 330 x 1,200 mm
	High Capacity Stacker – Stacker Cart	Standard size: Max A3, 11 x 17", Min JIS B5 Custom size: 203 x 182 mm to 330 x 488 mm
Paper Weight	Output Tray	52 to 400 gsm
	High Capacity Stacker – Stacker Cart	52 to 300 gsm
Power Supply		AC100-240 V +/- 10 %, 1.5 A (100 V) / 0.8 A (240 V), 50/60 Hz common
Maximum Powe	r Consumption	192 W
Dimensions		W 800 x D 725 x H 1,042 mm
Weight <sup>*4</sup>		155 kg

the capacity is not guaranteed. When the optional Banner Print Extension Kit is installed, 100 sheets of long paper up to 330 x 864 mm; 10 sheets of long paper up to 330 x 1,200 mm can be stacked. \*3: When the optional Banner Print Extension Kit is installed, 250 sheets. \*4: Including Stacker Cart.

#### Notes

To comply with paper weight specifications, it is recommended to use our recommended paper. Document may not be printed correctly depending on usage conditions.
 Functional spare parts will be available for at least 7 years after the product is no longer manufactured.

# FUJIFILM

#### FUJIFILM Business Innovation (Thailand) Co., Ltd.

123 Suntowers A Building, 23rd-26th Floor, Vibhavadi-Rangsit Road, Chomphon, Chatuchak, Bangkok 10900 Tel: 02-660-8000 Fax: 02-617-6748-9 Call Center: 02-660-8400

# บริษัท ฟูจิฟิล์ม บิสซิเนส อินโนเวชั่น (ประเทศไทย) จำกัด

123 อาคาร์ซันทาวเวอร์ เอ ชั้น 23-26 ถนนวิภาวดีรังสิต จอมพล จตุจักร กรุงเทพฯ 10900 โทร: 02-660-8000 แฟกซ์: 02-617-6748-9 Call Center: 02-660-8400

# fujifilm.com/fbth





Adobe PDF Print Engine Adobe PostScript

The available model varies depending on the country/region. Please ask the sales representatives for details.

The product specifications, appearance and other details in this brochure are subject to change without notice for improvements.

Reproduction Prohibitions Please note that reproduction of the following is prohibited by law : •Domestic and foreign currencies, government-issued securities, and national bonds and local bond certificates. •Unused postage stamps, post cards, etc. •Certificate stamps stipulated by law. •Reproducing works forming the subject matter of copyright (literary works, musical works, paintings, engravings, maps, cinematographic works, drawings, photographic works, etc.) is not permitted unless the reproduction is for the purpose of personal use, family use or other similar uses within a limited circle.

personal use, family use or other similar uses within a limited circle. **Trademarks** - FUJIFILM and FUJIFILM logo are registered trademarks or trademarks of FUJIFILM Corporation. •Revoria, Revoria logo, Revoria Press and Revoria Flow are registered trademarks of rademarks of FUJIFILM Business Innovation Corp. •macOS and Bonjour are trademarks of Apple Inc., registered in the U.S. and other countries and regions. •Adobe, Adobe logo, PostScript and PostScript logo, Adobe PDF, Adobe PDF Print Engine are either registered trademarks or trademarks of Adobe in the United States and/or other countries. •Windows, Windows Server and Active Directory are registered trademarks of Microsoft Corporation. All product names and company names mentioned in this brochure are trademarks or registered trademarks of their respective companies.

#### For Your Safety



Before using the product, read the Instruction Manual carefully for proper use. Use the product with the power source and voltage specified. Be sure to establish ground connection. Otherwise, electronic shock may result in the case of a failure or short circuit.